Rapid determination of Pb-210 and Sr-90 in water samples using new crown-ether based extraction chromatographic resins

Carina Dirks¹, Jake Surman², Jackie Pates², Steffen Happel³

¹Radiochemistry, Department of Chemistry, Philipps University Marburg ,35043 Marburg, Germany ² Lancaster Environment Centre, Lancaster University, LA1 4YQ, UK ³Triskem International, 35170 Bruz, France



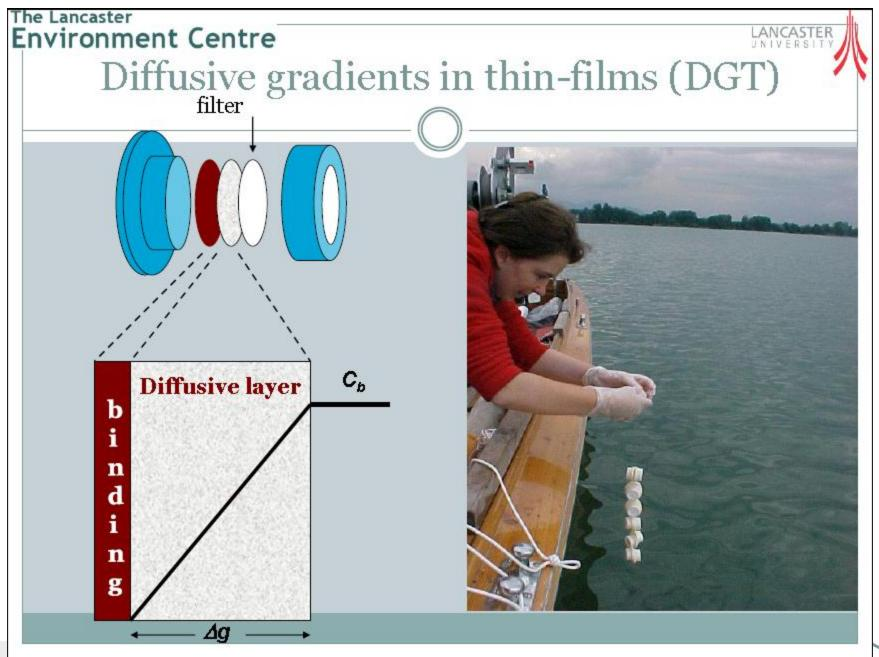




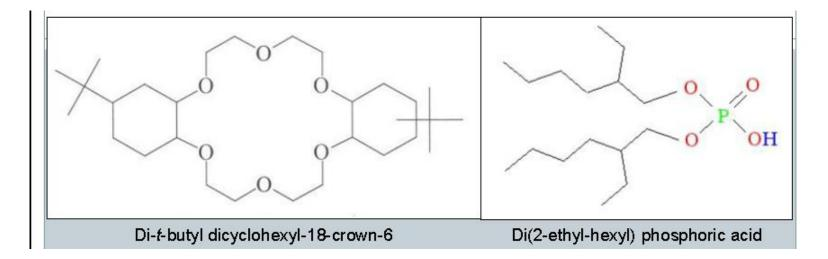
Context

- On-going work
- Original project: Rapid extraction and separation of
 - Sr from water samples (pH5-8)
 - ➤ « Passive sampling »
 - Use in DGT (Diffusive gradients in thin-films) units
 - Weakly bound/complexed species (« bioavailability »)
 - Technique also used in NORM monitoring
 - Ra-226 via MnO_2 (resin and Ra Nucfilm discs), U
 - ➢Rapid method
 - Concentration and separation on same resin/column
 - Load in batch, disc or column mode



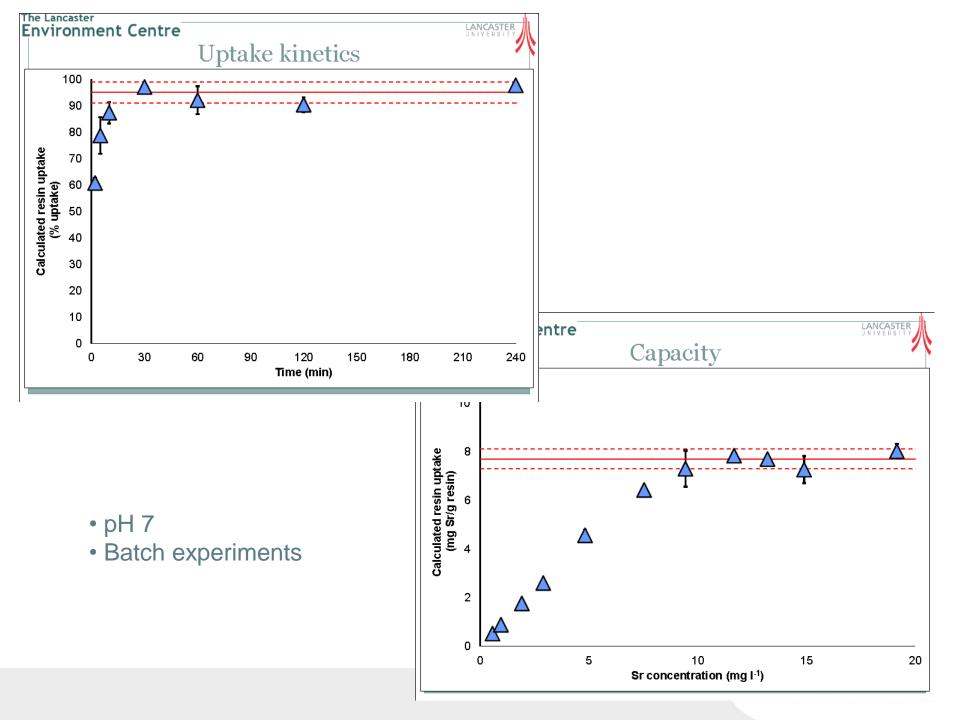


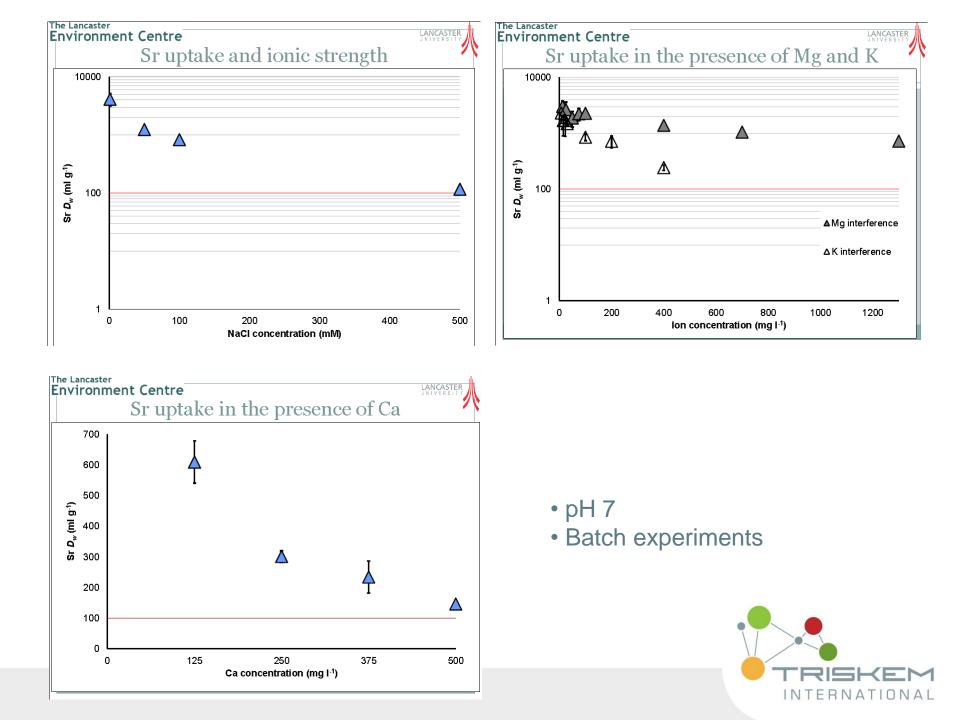
TK100 Resin

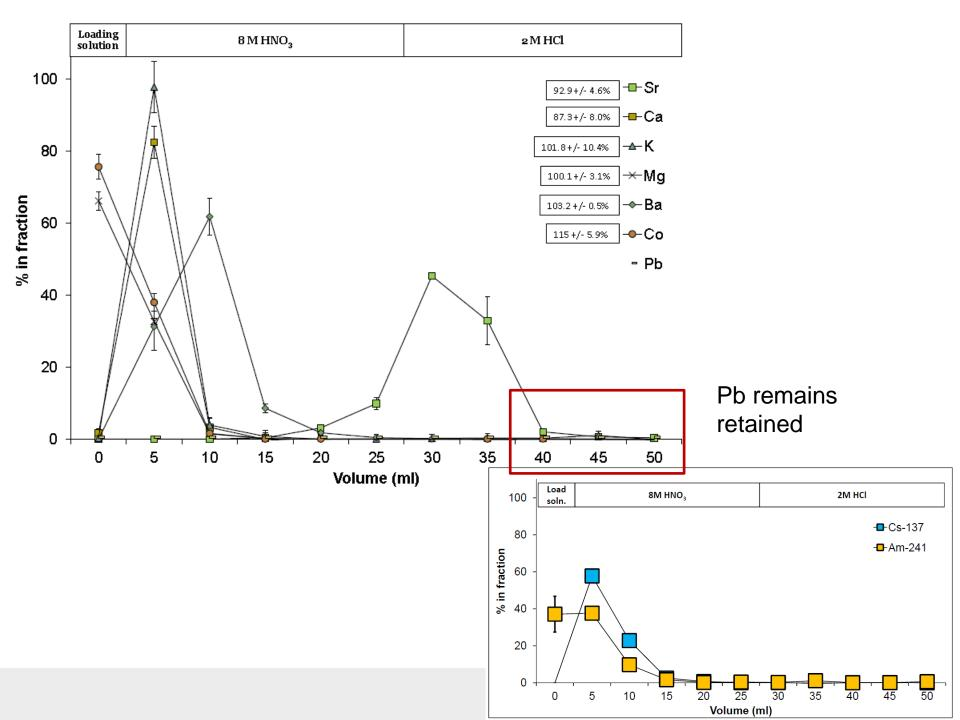


- Keep Sr Resin selectivity (crown ether), increase pH range
- 1st approach: Replace 1-Octanol by HDEHP
- Screening of several test resins (varying HDEHP contents)
- Characterisation of best suited resin prototype
- Elution studies and first tests









Batch experiment

- 0.5 g of resin added to 1 litre of DI water spiked with ⁹⁰Sr, shaken for 1 hour
- Supernatant and resin separated, resin loaded onto a column with a 0.4 g 'guard layer' of fresh resin to lower Sr breakthrough
- Column washed with 15 ml 8M HNO₃ and 20 ml 2M HCI
- Fractions collected and counted by LSC

➢ Sr yield ~73%

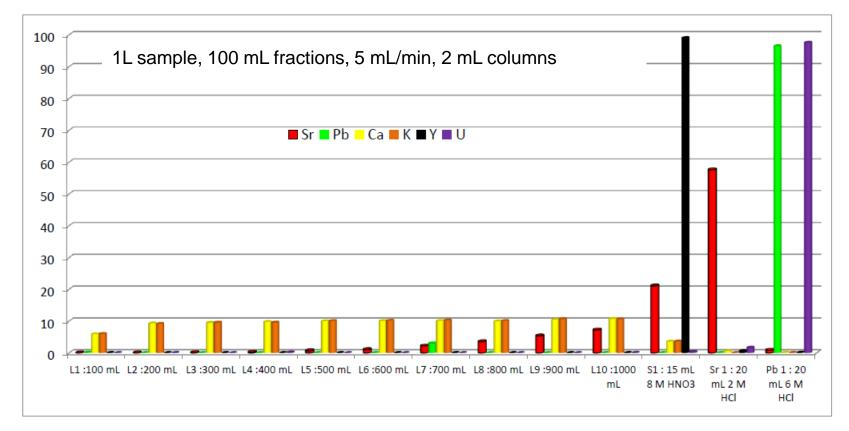


Application tests

- Elution study 1L sample (column experiment)
 - PH7, 1 mg Sr, 100 mg Ca, 5 mg K, 0.1 mg Pb, Y, U per sample
 - > 1L samples, 100 mL aliquots
 - 2 mL columns (650 mg resin)
 - Vacuum supported separation, 5 mL/min
 - > Incl. Pb elution step (6M HCl)
 - ICP-MS measurement of effluents



Column breakthrough study - direct load



- K and Ca not retained
- Sr breakthrough starts at 600 mL
- Pb fraction:
 - ➢ high Pb yield
 - also containing U



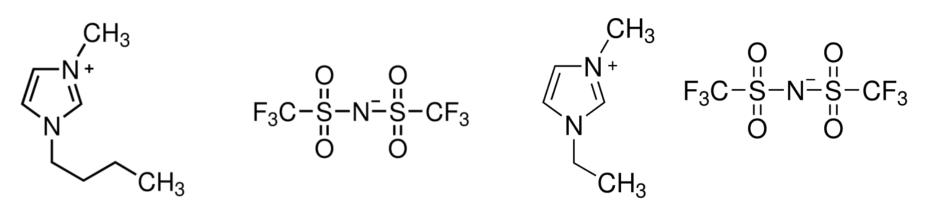
Sr Elution study

- Elution studies
- 250 mL and 500 mL Spiked tap water samples (pH 2, each N=3))
- Load at 5 10 mL/min
- Rinse:
 - 5 mL deion. water
 - 15 mL 8M HNO₃
- Elution with 20 mL 2M HCl
- 250 mL: 95,2 +/- 2,5
- 500 mL: 88,2 +/- 4,3
- Automatisation tests on-going (FZ Jülich)

NATIONAL

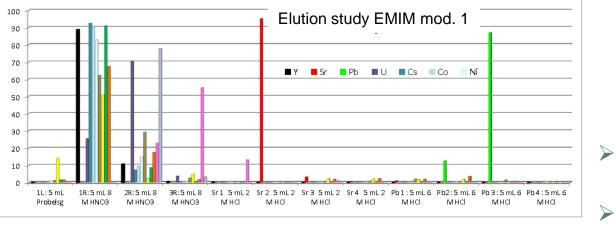
Improvement of selectivity

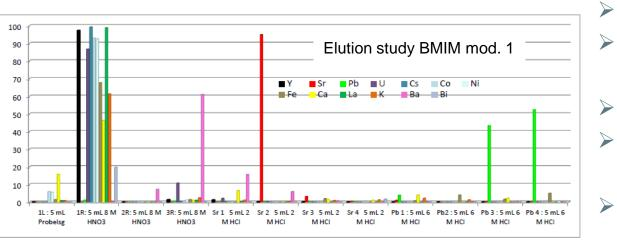
Use of room temperature liquids (RTILs) instead of HDEHP

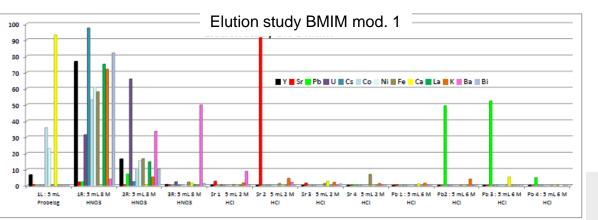


1-Butyl-3-methylimidazolium bis(trifluoromethylsulfonyl)imide (**BMIM**) 1-Ethyl-3-methylimidazolium bis(trifluoromethylsulfonyl)imide (EMIM)







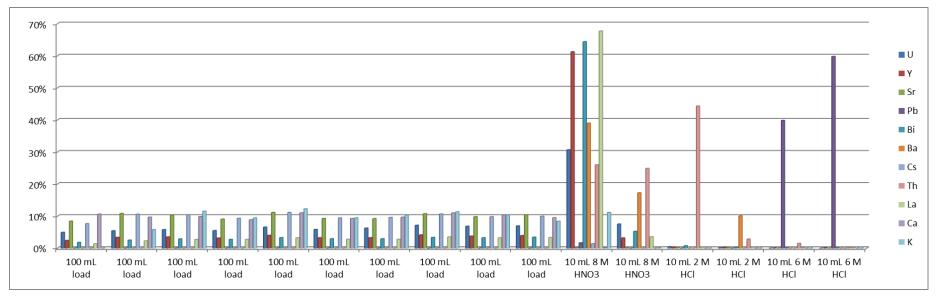


- Load: of multi-element solution at pH 7
- Rinse with 3x5 mL 8M HNO₃,
- Sr elution with 4x5 mL 2M HCl
- Pb elution with 4x5 mL 6M HCl
- Similar elution characteristics Improved purity of Pb fraction
- Breakthrough experiments ongoing (larger volumes)



Elution study 1L sample

- > 1L sample, pH 2, multi-element spike
- Load in 100 mL steps (all eluates collected and analysed)
- Separation as decribed before



- No Pb breakthrough
- ➢ Most other elements not retained or removed with 8M HNO₃
- ➤ Th and trace Ba removed in 2M HCI
- Pb quantitatively eluted with 20 mL 6M HCI
- Automatization tests on-going (FZ Jülich)



Direct LSC counting of extractive disc

- Aim: Direct LSC measurement of discs
 - Sample load and rinse (incl. additional rinse with water to remove trace acid)
 - Drying with vacuum
 - Transfer disc in LSC vial
 - Addition of 2 mL water and 16 mL LSC cocktail (ProSafe HC+)

First tests on LSC counting

- Low increase in blank count rate
- Count rate is not depending on orientation of disc in vial:
 - 3 samples prepared (known Pb-210 activity on disc)
 - Each counted four times (90° turns after each measurement)
 - %RSD of count rate < 1% (N=12, k=1, at 100 Bq level)

Conclusion

- On-going work
- Crown-ether based resins
 - Modification of Sr resin with HDEHP and RTILs results in extended uptake pH range (pH 8 to high nitric acid) for Sr and Pb
- High Pb uptake
- Pb separation possible
 - U/Pb separation to be addressed for HDEHP modified resin
 - Use of RTIL increases Pb selectivity
- Tests in column and disc form
- Automized separation currently being tested
- Discs for increased flow flow rates
 - Direct LSC count of discs: no dependence on disc orientation
 - Rinsing steps be optimized for discs
- DGT tests



Thank you for your attention!



TRISKEM INTERNATIONAL

Parc de Lormandière Bât. C - Rue Maryse Bastié - Campus de Ker Lann - 35170 Bruz - FRANCE Tel +33 (0)2.99.05.00.09 - Fax +33 (0)2.99.05.07.27 - www.triskem-international.com - email : contact@triskem.fr